# LMXE EMERGENCY LINEAR



LMXE EMERGENCY LINEAR ZONES 1 2 21 22









### PRODUCT INFORMATION

The LMXE Emergency installed linear range is ATEX, IECEx and UKEX certified for safe use in Zones 1 and 21 potentially explosive atmospheres. Ideal for illuminating hazardous area exit routes, walkways, corridors, and long and large open work spaces, all products are IP66/IP67 rated (depending on gland fitted), tough, reliable and ideal for indoor or outdoor use in new installations and for replacing existing fluorescent or LED installations for improved performance and lower energy consumption.

The LMXE Emergency has all the features and benefits of the standard LMX Linear range; with the additional advantage of the following emergency mode durations (selectable by the installer on site) supplied by the NiMH battery\*:

- 4 hours of emergency lighting at 25% output (LMX2E) / 12.5% (LMX4E)
- 2 hours of emergency lighting at 50% output (LMX2E) / 25% (LMX4E)
- 1 hour of emergency lighting at 100% output (LMX2E) / 50% (LMX4E)

DLO for market leading low glare performance



Toughened glass for extra protection

Available in 2ft and 4ft models





## **FEATURES & BENEFITS**

**LIGHT OUTPUT/POWER** 

#### FORWARD FACING ARRAY (FFA) models:

Up to 5,258 lumens (LMX4E-F)

Ideal for large area illumination

#### **DIRECTIONAL LINEAR OPTICS (DLO)** models:

Up to 3,976 lumens (LMX4E-L)

- Directional light light directed exactly where needed with no overspill and no wasted lumens
- Low glare for workers' comfort and well being

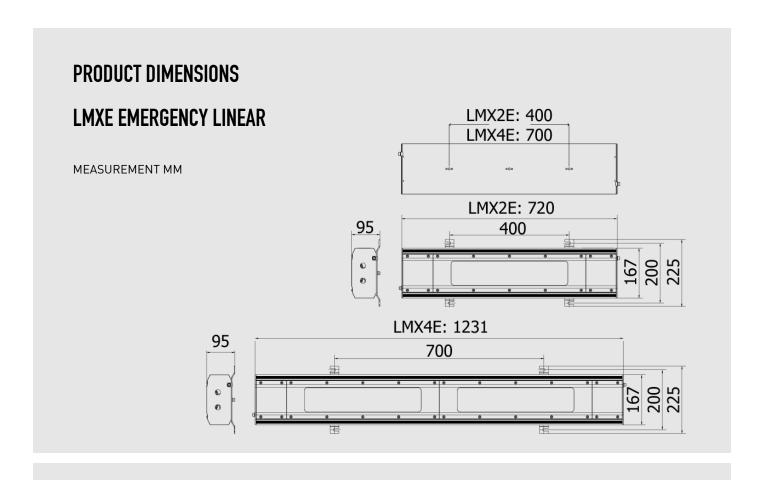
#### **CERTIFICATION/SPECIFICATION**

- ATEX, IECEx and UKEX certified for gas Zone 1 and dust zone 21 T4 temperature class
- An IP66/IP67 rating means the LMXE Linear is suitable for both indoor and outdoor use
- With all models having a lower ambient limit of -40°C and high temperature versions up to 60°C being available, the LMXE range is ideal for even the most extreme environments

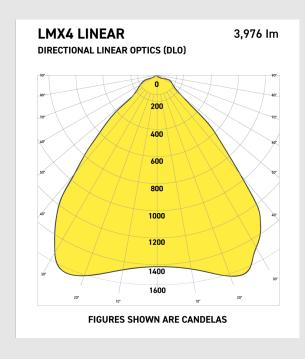
#### **FEATURES**

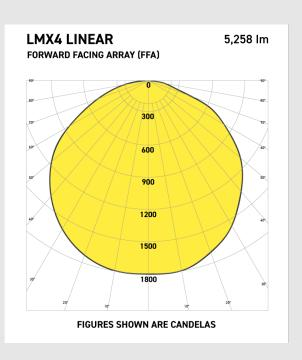
- Emergency battery providing up to 4 hours of light at a reduced
- Simple design ensures quick and easy installation Standard industry sizes allow easy retrofit of existing installations
- Four gland apertures (2x each end) to support through wiring arrangements
- Available as 110V and 230V versions
- The extruded aluminium body and toughened glass ensure long life and resistance to damage
- Ultra long life LEDs configured for 100,000+ hours life
- The modular LED system allows easy, quick and efficient servicing, repair and replacement if necessary through easy access and rapid part replacement
- Advanced thermal management technology ensures a lifetime of 100,000 hrs
- 5 year warranty
- \*Only one LED panel illuminates during emergency function of 4ft
- 5000k colour temperature for bright, crisp lighting that's ideal for general work area illumination

## **TECHNICAL INFORMATION**



## **LIGHT OUTPUT DIAGRAM**







## LMX LINEAR TECHNICAL TABLE

	LMX LINEAR			
PRODUCT REFERENCE	LMX2E-F-60	LMX2E-L-60	LMX4E-F-60	LMX4E-L-60
Code	II 2 G Ex eb mb IIC T4 Gb II 2 D Ex tb IIIC T90°C Db			
Certificate	ExVeritas 19 ATEX 0433X / IECEx EXV 19.0001X / ExVeritas 21 UKEX 0946X			
Input Voltage Range	100 - 140V AC; 200 - 277 V AC			
Input Power (230V)	31W	32W	52W	56W
Frequency	50 - 60 Hz			
Power Factor	>0.90			
Enclosure Size	2ft		4ft	
Lumen Output (Max)*	2,629	1,988	5,258	3,976
LED Module & Quantity	1 x Emergency FFA	1x Emergency DL0	1x Emergency FFA and 1x FFA	1x Emergency DLO and 1x DLO
Beam Angles	115°	90° (110° upon request)	115°	90° (110° upon request)
Ingress Protection	IP66 / IP67 (depending on gland fitted)			
Gas Temp. Class	T4			
Dust Surface Temp.	T90°C			
Lower Temp. Limit	-40°C			
Upper Temp. Limit	60°C			
Weight	6.5kg		10.5kg	
Colour Temperature	5000K			

<sup>\*</sup>Lumen output figures stated are for 230V AC

All information has been gathered under laboratory conditions, the user must regard the values given as approximate. Changes may be made to the above specification without notification, details are available on request. E&OE.



Wolf Safety Lamp Company Saxon Road Works, Sheffield S8 0YA, UK

T: +44 (0) 114 255 1051 E: info@wolfsafety.com









www.wolfsafety.com